

# *iPass*

# **Release Notes**

Version 7.0.20200120\_sync January 20, 2020



### APPLICATION ENHANCEMENTS

## **Application Improvements and Corrections:**

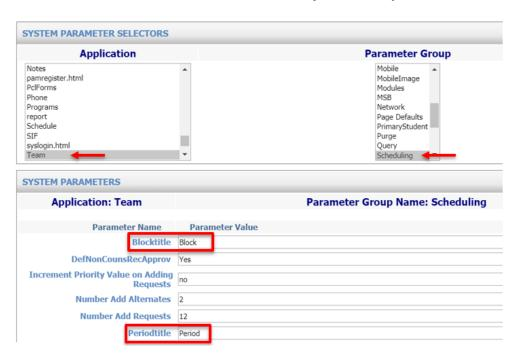
## Student Schedules - Block/Period Titles

The Block and Period Titles can be set for district-wide use or set individually By School using System Parameters > Parameter Maintenance.

#### **District-Wide setting:**

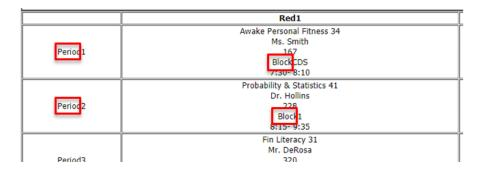
System Configuration > Parameter Maintenance Select Application = Team Select Parameter Group = Scheduling

The BlockTitle and PeriodTitle Parameter Values are used district-wide unless individual schools enter their own Parameter Values. *See option to set By School below.* 



Modify Schedules > Select Student > Print Schedule screen (casstuschedprint.html) and Scheduling Reports > Student Schedules (rpscasstuschedule.html) show the Block and Period Titles entered in System Configuration > Parameter Maintenance > Application = Team and Parameter Group = Scheduling.





### **School Settings:**

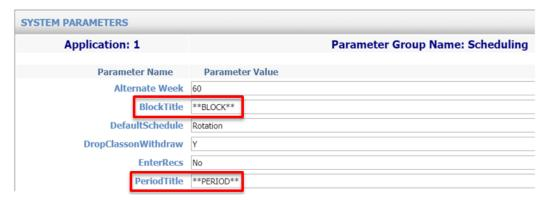
School Settings can be set independently.

Select Application = School Profile Sequence # \*(See note below on how to find this #)
Select Parameter = Scheduling

Enter the Parameter Value to be used to label "Block" and "Period" in the BlockTitle and PeriodTitle fields.

**Note:** If Parameter Value is left blank, the Block/Period Titles will default to the selections entered for the district in TEAM/Scheduling.

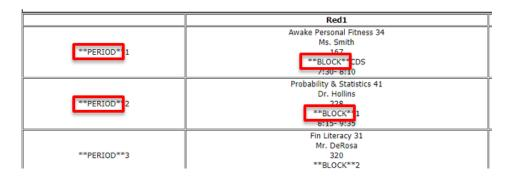




Page 3 of 5



Modify Schedules > Select Student > Print Schedule screen (casstuschedprint.html) and Scheduling Reports > Student Schedules (rpscasstuschedule.html) show the Block and Period Titles entered under System Configuration > Parameter Maintenance > Application = School Sequence # and Parameter Group = Scheduling.

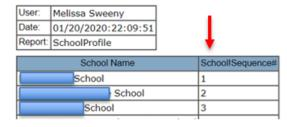


#### To find out the School Profile Sequence Number for your school:

Run a Table Report for SchoolProfile.

Go to My Data > Table Report = SchoolProfile Select Fields = SchoolName and SchoolProfileSeq Click Submit

Go to My Reports and open GenericTable report to find the SchoolSequent# for each school.





## **Resolved Issues**

## **Enhancements, Corrections and Minor Enhancements**

The following items are included in this release.

Jira#	Description	Support Ticket #
IP-3952	EPIMS StaffSectionAssignment Object: The AssignmentEndDate field is now getting the End Date from Course Catalog > Course Section Add Dates screen.	
IP-3956	<b>StudentSectionMarks Object</b> is now sending correct marks in all situations.	5031532
IP-3583	iStudent > iStudent Bio is now displaying only All Lockers/ Combos when there are more than one assigned.	
IP-3924	Master Schedule (Matrix) Report (rpscasmastschedm.html) is now including all scheduled courses in all situations.	1928350
IP-3937	Student Schedules Block/Period Labels: Print Student Schedules is now using the Block/Period Title Parameter Value settings in System Configuration > Parameter Maintenance > Team/Scheduling to label the Students Schedules.	
	<b>Note:</b> Individual Schools can set their own Block/Period Titles by selecting the School Profile Sequence number in Parameters Maintenance > Application instead of selecting Team. See previous pages of the Release Notes for more information.	
IP-2655	Scheduling System > Course Catalog > Course Section > Add Dates screen (tchrcousedates.html): The teacher's Assignment Start Date now defaults to the date the teacher is added to the section/class. Best Practice: Click into the Add Dates screen to confirm or modify the Assignment Start Date to match the teacher's actual start date.	
XX	New User ID added to all iPass sites. A Script was run to add a new iPass Support Team member, Frances Stewart.  Note: All iPass Support Team members are set to Is Nurse = Yes so that they can provide support for the iHealth module.	